# **UNDER GRADUATE 2017-18**

- Feedback was taken by the IQAC from the outgoing under graduate students about different aspects of the course, and the infrastructure available in college. Overall 323 outgoing undergraduate students were involved in giving feedback for the institution. Presented here are some findings of the feedback taken.
- ✤ The responses have been recorded as Excellent, Good, Satisfactory and Not Satisfactory.

## Parameters of the student feedback Form:

The student feedback for has the following parameters

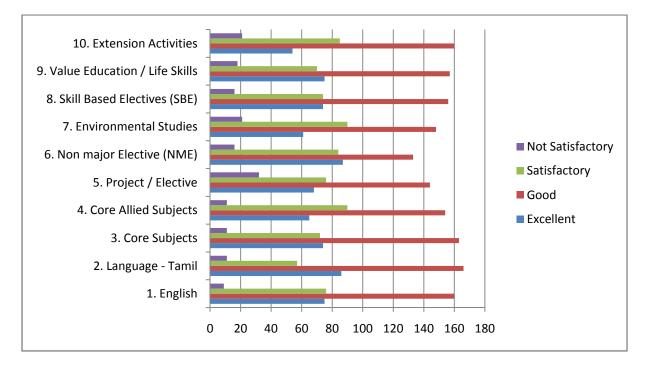
- ✤ Relevance of syllabus under choice based credit system
- ✤ Teachers
- ✤ Teaching methods
- Services rendered by nonteaching staffs
- Extension program (STAND)
- ✤ Infrastructure facilities on the campus
- Extra-curricular activities
- Co-curricular activities
- ✤ Overall experience

Parameters`	Excellent	Good	Satisfactory	Not Satisfactory			
I. Relevance of Syllabus Under Choice based Credit System :							
1. English	75	160	76	9			
2. Language – Tamil	86	166	57	11			
3. Core Subjects	74	163	72	11			
4. Core Allied Subjects	65	154	90	11			
5. Project / Elective	68	144	76	32			
6. Non major Elective (NME)	87	133	84	16			
7. Environmental Studies	61	148	90	21			
8. Skill Based Electives (SBE)	74	156	74	16			
9. Value Education / Life Skills	75	157	70	18			
10. Extension Activities	54	160	85	21			

II. TEACHERS				
1. Quality of teaching	101	155	54	10
2. Teaching methodology in general	73	174	63	10
3. Treatment by teachers of other department	66	174	61	19
4. Level of help received from department association	72	155	70	23
5. Communicative ability of the Teachers	72	175	63	10
III. TEACHING METHODS				·
1. Quality of questions in the CIA Test	56	180	69	15
2. Answer Papers are valued correctly / objectively	121	152	33	14
3. Semester Question paper covering the entire portion Unit wise	90	163	58	9
4. Quality of the Semester Question paper	53	179	76	12
5. Valuation of the Semester Examination paper	42	169	83	26
IV. SERVICES RENDERED BY NON-TEACHING STA	\FF			
1. Usefulness of non-teaching staff	61	150	98	11
2. Attitude of non-teaching staff towards students	47	173	87	13
3. Acceptance level at the counter by non-teaching staff?.	53	185	63	19
V. EXTENSION PROGRAMME (STAND)				
1. Usefulness of extension programme	90	141	72	17
2. Attitude of the extension staff towards students	71	155	80	14
VI. INFRASTRUCTURE FACILITIES ON THE CAMP	US			
1. Laboratory facilities made available	58	177	66	19
2. Library facilities made available	94	155	58	13
3. Canteen facilities made available	40	127	90	63
4. Classroom made available	66	151	76	27
5. Internet facilities made available	109	148	56	7
6. Maintenance of the campus, classroom etc.,	83	164	61	12
7. Availability and maintenance of the TOILETS in the campus	37	136	78	69
VII. EXTRA CURRICULAR ACTIVITIES				
1. Sports facilities made available	50	149	90	31
2. Accessibility of Sports facilities	48	148	87	35

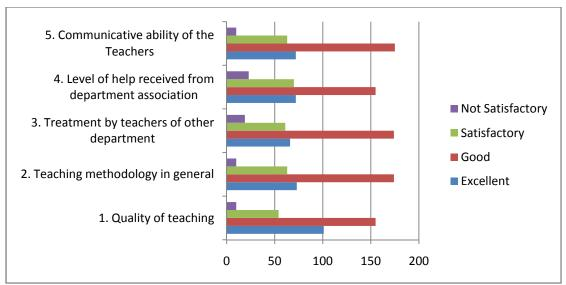
3. Functioning of NCC, NSS, AICUF, Fine Arts, Vincent de Paul Society, YRC/RRC,Consumer Forum, Democracy Forum,Women's Forum,Enviro Club	86	165	55	14		
VIII. CO-CURRICULAR ACTIVITIES						
1. Department debates/talks/seminars/discussions, etc.,	62	178	65	15		
2. Functioning of department association	68	168	55	29		
3. Conduct of department festival	72	153	61	34		
4. About Student Service Centre	52	162	81	25		
IX. OVERALL EXPERIENCE AT ST. XAVIER'S COLLEGE						
Overall Experience	139	160	9	12		

#### I Relevance of Syllabus Under Choice based Credit System :



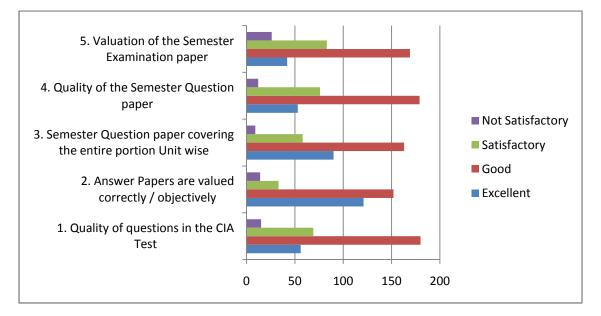
From the above analysis, it is observed that 47.7% of the students felt good for the core subjects for the parameter "The relevance of syllabus under choice based credit system". 48.3% of the students have expressed that the syllabus of Skill Based Elective (SBE) has good updated information. It also found that 41.2% of the students are satisfied for the Non Major Elective (NME).

## **II TEACHERS:**

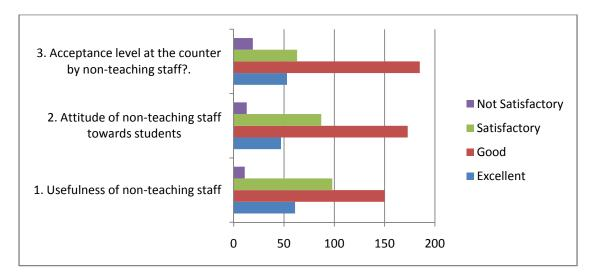


From the above graph, it is understandable that majority of the students expressed that the quality of the teaching and teaching methodology is good. 54.2% of the students felt excellent and appreciated the communicative ability of the staff. 7.1% students were unsatisfied for the level of help received from department association.

## **III TEACHING METHODS:**



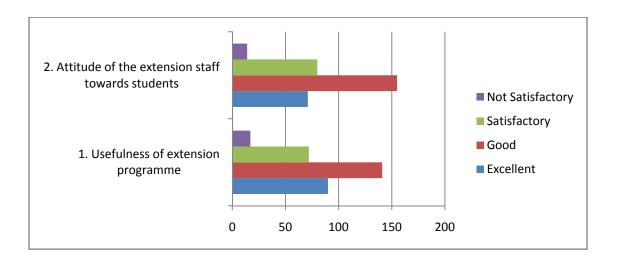
From the above analysis, it is observed 47.1% of the students felt good for the parameter "Valuation of the answer papers are correctly and objectively". 55.7% of the students felt good for the parameter "Quality of Questions in the CIA Test". 55.4% of the students were satisfied for the quality of the semester question paper.



IV SERVICES RENDERED BY NON-TEACHING STAFF

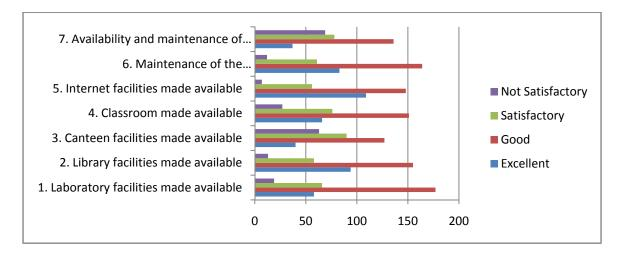
From the above graph, it has been observed that 22.3% students were satisfied about the usefulness of non-teaching staffs. 53.6% students felt good for the attitude of non-teaching staff. The above analysis shows that 4% of the students felt unsatisfied for attitude of non-teaching staff towards students.

## V EXTENSION PROGRAMME (STAND)



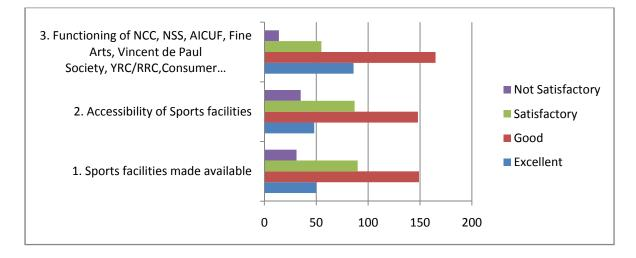
Every year our institution is organizing the STAND extension programme for the second year undergraduate students. From the above analysis, it is observed that 27.9% students felt excellent for the usefulness of this extension programme. 53.6% students felt good for the guidance and encouraging attitude of the faculty towards the students during this extension activity.

#### **VI INFRASTRUCTURE FACILITIES ON THE CAMPUS**



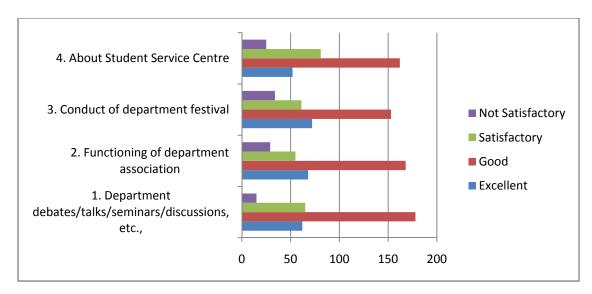
From the above analysis, it must be noted that 19.6% students were unsatisfied for the canteen facilities provided by our institution. It is also observed that 39.3% students felt good with the availability of the canteen facilities in our institution. 48.1% students were satisfied for the availability of library facilities. 42.1% students were satisfied with the availability and maintenance of the toilets in the campus.

#### VII EXTRA CURRICULAR ACTIVITIES:



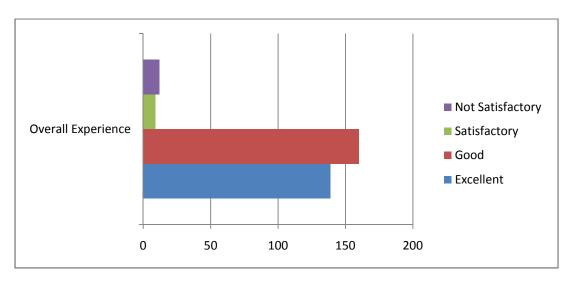
From the above analysis about the extra-curricular activities, majority of the students were satisfied about the functioning of NCC, NSS, AICUF, Fine arts and other extra-curricular activities. 10.8% students were unsatisfied about the accessibility of the sports facilities.

### **VIII CO-CURRICULAR ACTIVITIES**



From the above analysis about the co-curricular activities, 55.1% expressed satisfaction about the department debates, talks and seminar discussions arranged by various departments. Also 50.1% students felt good for the student service centre which provides stationary and other necessities.

## IX OVERALL EXPERIENCE AT ST. XAVIER'S COLLEGE:



The above graph shows the overall experience of the undergraduate students. From the above analysis, most of the students expressed their overall experience about our institution as excellent and good.

#### **Recommendations:**

• Computer lab required to be provided with more computers and peripherals to enable the students make use of it effectively.

- More attention should be given to boost up the personality development of the students, along with their studies.
- Soft skills like communication skills, presentation skills should be inculcated in students through special training from the commencement of the course.

## Action Taken:

- · Internet lab was strengthened
- Courses in Foundation Courses department were revamped
- · Soft skills like communication skills, presentation skills were taught for students

(Dr. A. LOURDUSAMY) Coordinator of IQAC

PRINCIPAL ST. XAVIER'S COLLEGE (Autonomeus) PALAYAMKOTTAI - 627 002.